
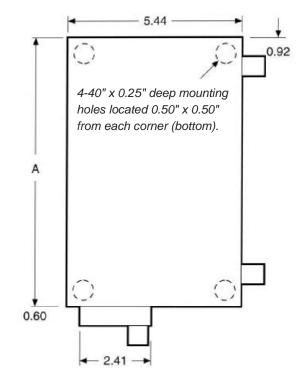
Series TTF Manually Tuned Bandpass Filters





Ordering Information

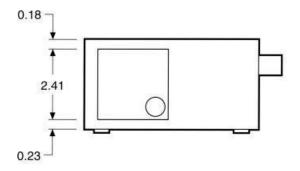
Specify "TTF n-5-5EE", where "n" indicates the ordering No. shown in Table 1 on Page 1.

Special Orders

TTF Series Tunable Bandpass Filters are available in special tuning ranges, special bandwidths and with special connectors. Please consult the factory for limitations and ordering information.

General Specifications

Fc Tuning Range (See Table 1 on Page 1) 1 Octave		
-3 dB Bandwidth	5% of	FC nom.
I.L. at Fc		
TTF 12-TTF 24	2.5 dE	3 max.
TTF 36-TTF 250	1.5 dE	3 max.
TTF 375-TTF 3000	1.0 dE	3 max.
-50 dB to -3 dB Bandwidth Ratio (form fact	tor)	3.5 max.
Max. Power (CW) at Fc	50 Wa	atts
Dial Accuracy	1% of Fc max.	
Temperature Range	15-35 ^o C	
Connectors	Type N female	
Dimensions	See	Figure 1



Model	Α
TTF 12-375	8.34
TTF 500	"
TTF 750	u
TTF 1000	U
TTF 1500	5.84
TTF 2250	"
TTF 3000	4.625

Figure 1 – Series TTF Dimensions

A convenient storage case that will hold 6 filters is available.